

#### Rachio Remote Access and Device Lookup

After installing a Rachio Smart Sprinkler Controller and sharing access with your company, technicians can use phones or laptops to search for and operate client controllers from anywhere using Remote Access and Device Lookup.

#### **What is Rachio Remote Access?**

After a homeowner shares access to their Rachio controller, Remote Access allows the technician to operate the controller from any smartphone or web browser. Whether on the road, in the office or in the client's yard, there is no need to be physically present at the controller to trigger zones or test the system.

#### What is Rachio Device Lookup?

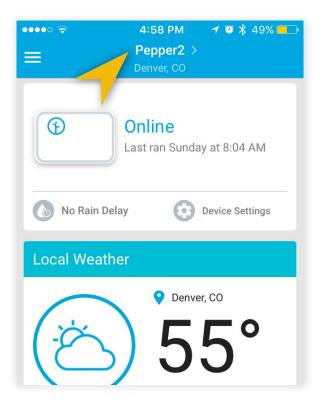
Use Device Lookup to search for any shared Rachio controller. Controllers will appear in the Device Lookup screen only after they have been shared with your company Rachio account.

## How do I use Rachio Device Lookup?

1. Sign in to the Rachio app using your company Rachio account information.

Username: \_\_\_\_\_\_
Password: \_\_\_\_\_

Tap the device name at the top of the dashboard.



©2017 RACHIO INC. WWW.RACHIO.COM



# How can I search for a Rachio controller using Device Lookup?

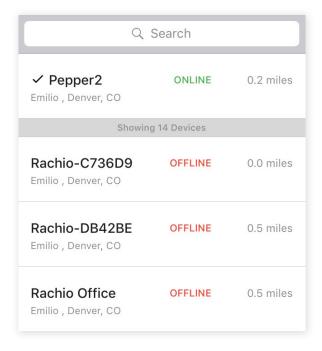
Device Lookup allows you to search for shared Rachio controllers using the following criteria:

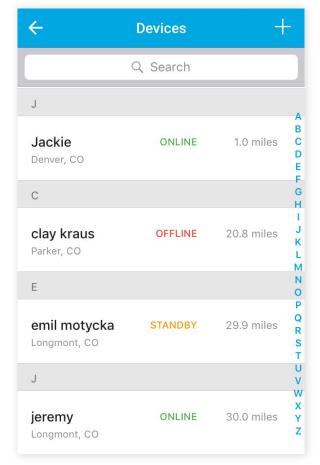
- · Device owner's full name
- City
- State
- Device status
- Device name

### What can I do with a controller using Remote Access?

After selecting a controller, a technician can:

- View information about the controller (status, owner, and location)
- Show the device's location on a map for directions
- Switch to control the selected device





©2017 RACHIO INC. WWW.RACHIO.COM